
SECTION W



TrukTrak[®] and TredTrak[®] Systems



AccessTrak[®] Systems



ProTrak[™] Systems




Product	Page
Products at a Glance	W-2
Features and Benefits	W-3
TrukTrak [®] Systems	W-4
TredTrak [®] Systems	W-5

Product	Page
AccessTrak [®] Systems	W-6
ProTrak™ Systems	W-7
FloorTrak [®] Floor Cable Cover	W-8

www.hubbell-wiring.com

Products at a Glance



TrukTrak® Systems

- High density polyurethane construction supports heavy loads and is weather resistant
- Modular interlocking design for easy installation, breakdown and storage
- Safety surface pattern reduces slipping and skidding
- High visibility safety blue and yellow colors



TredTrak[®] Systems

- High density polyurethane construction supports heavy loads and is weather resistant
- Modular interlocking design for easy installation, breakdown and storage
- Safety surface pattern reduces slipping and skidding
- High visibility safety blue and yellow colors



AccessTrak® Systems

- This interlocking system provides a safe, flexible means of protecting cables and hoses in areas requiring ADA compliance
- High density polyurethane construction is weather resistant
- AccessTrak is an expandable five channel system that expands by length or width
- High visibility safety symbols on blue and gray colors



ProTrak[™] Systems

- High density polyurethane construction supports heavy loads and is weather resistant
- Modular interlocking design for easy installation, breakdown and storage
- Safety surface pattern reduces slipping and skidding
- High visibility safety yellow and black
- Anti-slip pad kits available



FloorTrak[®] Floor Cable Cover

- Flexible and rigid PVC material
- Protects and reduces trip hazards
- Available in four different sizes and five PVC colors to blend with the various decors
- Withstands temperatures of 0°F to +120°F (-18°C to +49°C)

HUBBELL[®] Wiring Device-Kellems

Features and Benefits



Hubbell TrukTrak® non-metallic cable protectors are designed to safeguard electrical cables and cords from vehicle and pedestrian traffic. The TrukTrak interlocking system comes in two, three and five channel sizes and will protect cables up to 3.25 inches (82.6mm) in diameter. It is ideal for the industrial environment where it is necessary to support heavy trucks and fork lifts.

TredTrak® non-metallic cable protectors can also be interlocked to protect cables and cords of any length. The TredTrak system is a five channel modular cable protection system that will protect cable diameters up to 1.28 inches (32.5mm). It is designed to support pedestrian and light vehicle traffic in public, institutional and commercial applications. The Hubbell modular cable protection line also permits compliance with NEC® requirements (Article 525) for insulating electrical cables and cord at carnivals, amusement parks, convention centers and similar public areas.

The AccessTrak® ramping system is a modular cable protection product that enables users to be ADAAG (American Disabilities Act Accessibility Guidelines) compliant and limits the exposure of cables and hoses to people and light vehicles passing over those cables and hoses. AccessTrak is an expandable five channel system that will protect cable and hose diameters up to 1.31 inches (33.0mm). For applications requiring more than five channels, AccessTrak can be expanded by width. In addition, AccessTrak is interlocking expandable by length to protect cables and hoses of any length. The AccessTrak ramping system provides a safe, flexible means of protecting cables and hoses in areas requiring ADA compliance.

ProTrak[™] non-metallic single channel cable protectors are suitable for lightweight vehicle and pedestrian traffic. Available in both black and yellow. The drop over PROTRK115 series can accommodate up to 0.75 inches (19.0mm), while the PROTRK140 can handle up to 1.50 inches (38.1mm). The hinged covered PROTRK1225 series can accommodate up to 0.75 inches (19.0mm). A unique tread surface provides maximum traction. ProTrak[™] cable protectors can be interlocked as a single color run or as a yellow and black run.

FloorTrak[®] is a flexible, non-metallic cover for cables that run over the floor when portable cords and cables cannot be concealed or routed away from traffic patterns. FloorTrak protects, organizes and reduces trip hazards. Four different sizes mean it will handle cables of up to 1.25 inches (31.8mm) in diameter. FT2, FT3 and FT4 are available in five PVC colors to blend with the various decors. FT10 is available in black and yellow colors only. The F10 Heavy Duty FloorTrak is ideal for applications such as industrial work areas, food processing plants and abusive areas where cable management is necessary.

NEC® is a registered trademark of the The National Electrical Code.


www.hubbell-wiring.com

HUBBELL[®] Wiring Device-Kellems

TrukTrak[®] Systems

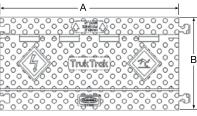
Ideal for Heavy Vehicle Traffic in Industrial, Commercial or Public Applications

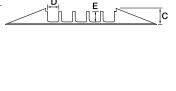
- High density polyurethane construction supports heavy loads and is weather resistant
- Modular interlocking design for easy installation, breakdown and storage
- Safety surface pattern reduces slipping and skidding
- High visibility safety blue and yellow colors



TrukTrak [®] Systems	Α	В	С	D	Е		
		Trak			Channel		
Description	Length in. (mm)	Width in. (mm)	Height in. (mm)	Width in. (mm)	Height in. (mm)	Weight Ibs. (kg)	Catalog Number
5 Channel TrukTrak [®] , blue and yellow.	36.0" (914)	20" (508)	2.31" (58.7)	1.25" (31.8)	1.25" (31.8)	30.60 (13.9)	HBLTT5B
5 Channel TrukTrak [®] end caps (pair only), yellow.	7.50" (190) 5.25" (133)	20" (508) 20" (508)	2.31" (58.7) 2.31" (58.7)	1.25" (31.8) 1.25" (31.8)	1.25" (31.8) 1.25" (31.8)	8.55 (3.9) 8.55 (3.9)	HBLTT5ECB (Female end) (Male end)
5 Channel 45° right turn TrukTrak [®] , blue and yellow.	25.0" (635)	20" (508)	2.31" (58.7)	1.25" (31.8)	1.25" (31.8)	15.35 (7.0)	HBLTT545RB
5 Channel 45° left turn TrukTrak [®] , blue and yellow.	25.0" (635)	20" (508)	2.31" (58.7)	1.25" (31.8)	1.25" (31.8)	14.45 (6.6)	HBLTT545LB
3 Channel TrukTrak [®] , blue and yellow.	36.0" (914)	20" (508)	3.05" (77.5)	2.25" (57.2)	2.25" (57.2)	30.85 (14.0)	HBLTT3B
3 Channel TrukTrak [®] end caps (pair only), yellow.	8.25" (209) 6.38" (162)	20" (508) 20" (508)	3.05" (77.5) 3.05" (77.5)	2.25" (57.2) 2.25" (57.2)	2.25" (57.2) 2.25" (57.2)	10.25 (4.6) 10.25 (4.6)	HBLTT3ECB (Female end) (Male end)
2 Channel TrukTrak [®] , blue and yellow.	36.0" (914)	22" (559)	4.13" (104.9)	3.25" (82.6)	3.25" (82.6)	41.00 (18.6)	HBLTT2B

TrukTrak (Top view)





TrukTrak (Side view)

End Caps Female end

> R Male end





45° Right Turn

Specifications

Material	Polyurethane.
Operating Temperature	-40°F to +120°F (-40°C to +49°C)
Hinge Material	Reinforced fiberglass.
Safety Symbols	Per ANSI Z535.3.

Load Capacity

	No. of	Test Fixture Footprint	Tire Load I	os. +/- 20%	Axle Load lbs. +/- 20%		
40°C to +49°C).	Channels Inches (mm)		70°F (21°C)	120°F (49°C)	70°F (21°C)	120°F (49°C)	
ass.	5	6.9" x 17.3" (175 X 439)	20,150	9,200	40,300	18,400	
	3	6.9" x 17.3" (175 X 439)	14,210	4,653	18,420	9,306	
	2	6.9" x 17.3" (175 X 439)	10,880	2,095	21,760	4,190	

Dimensions in Inches (mm)

W-4

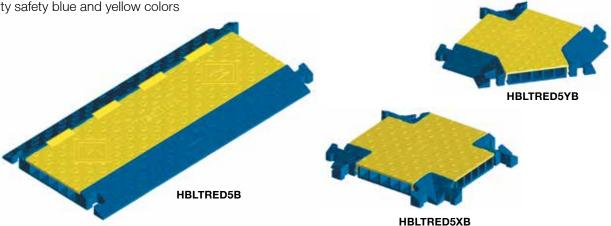
HUBBELL[®] Wiring Device-Kellems

www.hubbell-wiring.com

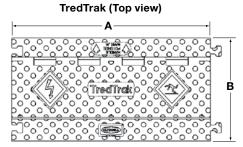
TredTrak[®] Systems

Improves Pedestrian Safety by Decreasing Risk of Tripping

- High density polyurethane construction supports heavy loads and is weather resistant
- Modular interlocking design for easy installation, breakdown and storage
- Safety surface pattern reduces slipping and skidding
- High visibility safety blue and yellow colors



TredTrak [®] Systems	Α	В	С	D	Е		
		Trak			Channel		
Description	Length in. (mm)	Width in. (mm)	Height in. (mm)	Width in. (mm)	Height in. (mm)	Weight Ibs. (kg)	Catalog Number
5 Channel TredTrak [®] , blue and yellow.	36.0" (914)	17.5" (445)	1.95" (50)	1.30" (33)	1.30" (33)	21.15 (9.6)	HBLTRED5B
5 Channel TredTrak [®] end caps							HBLTRED5ECB
(pair only), yellow.	5.75" (146)	17.5" (445)	1.95" (50)	1.30" (33)	1.30" (33)	6.40 (2.9)	(Female end)
	5.75" (146)	17.5" (445)	1.95" (50)	1.30" (33)	1.30" (33)	6.40 (2.9)	(Male end)
5 Channel TredTrak [®] female end caps (2 females), yellow.	5.75" (146)	17.5" (445)	1.95" (50)	1.30" (33)	1.30" (33)	6.40 (2.9)	HBLTRED5ECFB
5 Channel "X" fitting, blue and yellow.	17.5" (445)	17.5" (445)	1.95" (50)	1.30" (33)	1.30" (33)	14.25 (6.5)	HBLTRED5XB
5 Channel "Y" fitting, blue and yellow.	17.5" (445)	17.5" (445)	1.95" (50)	1.30" (33)	1.30" (33)	13.95 (6.3)	HBLTRED5YB

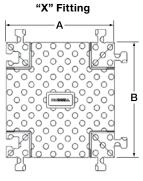


TredTrak (Side view)

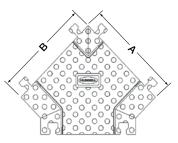
Reinforced fiberglass.

Per ANSI Z535.3.

End Caps Female end в Male end



"Y" Fitting



Load Capacity

Test Eixture Ecotorint	Tire Load II	os. +/- 20%	Axle Load lbs. +/- 20%		
Inches (mm)	70°F (21°C)	120°F (49°C)	70°F (21°C)	120°F (49°C)	
6.9" x 17.3" (175 X 439)	10,500	6,500	21,000	13,000	
6.9" x 17.3" (175 X 439)	2,900	2,300	5,800	5,600	
6.9" x 17.3" (175 X 439)	2,900	2,300	5,800	5,600	
	6.9" x 17.3" (175 X 439) 6.9" x 17.3" (175 X 439)	Test Fixture Pootprint 70°F (21°C) 6.9" x 17.3" (175 X 439) 10,500 6.9" x 17.3" (175 X 439) 2,900	Inches (mm) 70°F (21°C) 120°F (49°C) 6.9" x 17.3" (175 X 439) 10,500 6,500 6.9" x 17.3" (175 X 439) 2,900 2,300	Test Fixture Footprint Inches (mm) 70°F (21°C) 120°F (49°C) 70°F (21°C) 6.9" x 17.3" (175 X 439) 10,500 6,500 21,000 6.9" x 17.3" (175 X 439) 2,900 2,300 5,800	

Dimensions in Inches (mm)

www.hubbell-wiring.com

Hinge Material

Safety Symbols

HUBBELL[®] Wiring Device-Kellems

W-5

AccessTrak[®] Systems

ADA Compliant Limits Exposure of Cables and Hoses to Pedestrians

- This interlocking system provides a safe, flexible means of protecting cables and hoses in areas requiring ADA compliance
- High density polyurethane construction is weather resistant
- AccessTrak is an expandable five channel system that expands by length or width
- High visibility safety symbols on blue and gray colors



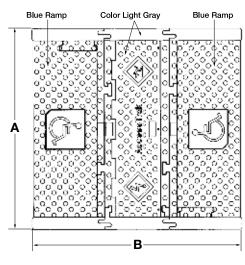
AccessTrak Expanded by Length

AccessTrak [®] System	Α	В	С	D	Е		
		Trak			Channel		
Description	Length in. (mm)	Width in. (mm)	Height in. (mm)	Width in. (mm)	Height in. (mm)	Weight Ibs. (kg)	Catalog Number
5 Channel AccessTrak [®] kit*, blue and gray.	41.06" (1043.0)	42.90" (1090.0)	4.00" (102.0)	1.34" (34.0)	1.31" (33.0)	73.65 (33.41)	HBLAT5KITA
5 Channel AccessTrak [®] trough, blue and gray.	36.00" (914.0)	13.34" (339.0)	1.94" (49.0)	1.34" (34.0)	1.31" (33.0)	22.35 (10.14)	HBLAT5A
AccessTrak [®] trough end rails (set), gray.	2.50" (63.0)	13.28" (337.0)	4.00" (102.0)	_	_	6.95 (3.15)	HBLAT5ERA
AccessTrak [®] ramps (set), blue.	36.00" (914.0)	14.50" (368.0)	1.94" (49.0)	_	_	29.90 (13.56)	HBLAT5RAMPA
AccessTrak [®] ramp end rails (set), gray.	2.50" (63.5)	14.75" (375.0)	4.00" (102.0)	_	_	8.05 (3.65)	HBLAT5RAMPERA

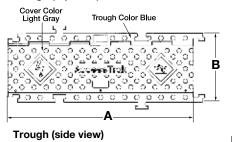
Note: *Consists of (1) HBLAT5A; (1 set) HBLAT5ERA; (1 set) HBLAT5RAMPA; (2 sets) HBLAT5RAMPERA.

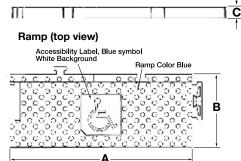
Assembled Kit

Accessibility label, blue symbol, white background



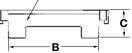
Trough (top view)



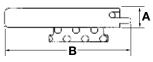


Trough End Rails (side view)

Color Light Gray



Ramp End Rails (top view)



Ramp End Rails (side view)



Color Light Gray

Ramp (side view)

1.94" (49) .25" (6.35)

Specifications

Specifications	Load Capacity		
Material	Polyurethane.		Test
Operating Temperature	-40°F to +120°F (-40°C to +49°C).	Product	Inche
Hinge Material	Reinforced fiberglass.	AccessTrak	7" x
Safety Symbols ADA Symbols	Per ANSI Z535.3-1991. Per ADAAG "Symbols of Accessibility"		

	Test Fixture Footprint	Measured Load	lbs. (N) +/- 20%
Product	Inches (mm)	70°F (21°C)	120°F (49°C)
AccessTrak	7" x 7" (178 x 178)	10,000 (44,480)	8,000 (35,584)

Dimensions in Inches (mm)

www.hubbell-wiring.com

ProTrak[™] Systems

For Pedestrian and Light Vehicle Traffic


- High density polyurethane construction supports heavy loads and is weather resistant
- Modular interlocking design for easy installation, breakdown and storage
- Safety surface pattern reduces slipping and skidding
- High visibility safety yellow and black
- Anti-slip pad kits available

PROTRK115Y

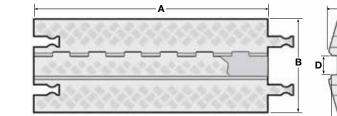
PROTRK140BK

PROTRK1225Y

ProTrak [™] Systems	Α	В	С	D	E		
		Trak			Channel		
	Length	Width	Height	Width	Height	Weight	
Description	in. (mm)	in. (mm)	in. (mm)	in. (mm)	in. (mm)	lbs. (kg)	Catalog Number
1 Channel, drop over, yellow	36.0" (914)	5.25" (133)	.75" (19.0)	1.50" (38.1)	.50" (12.7)	3.00 (1.40)	PROTRK115Y
1 Channel, drop over, black	36.0" (914)	5.25" (133)	.75" (19.0)	1.50" (38.1)	.50" (12.7)	3.00 (1.40)	PROTRK115BK
1 Channel, drop over, yellow	36.0" (914)	10.75" (273)	1.50" (38.1)	4.00" (101.6)	1.00" (25.4)	8.00 (3.60)	PROTRK140Y
1 Channel, drop over, black	36.0" (914)	10.75" (273)	1.50" (38.1)	4.00" (101.6)	1.00" (25.4)	8.00 (3.60)	PROTRK140BK
1 Channel, hinged cover, yellow	36.0" (914)	10.81" (274)	1.25" (31.8)	2.25" (57.2)	.75" (19.0)	7.80 (3.54)	PROTRK1225Y
1 Channel, hinged cover, black	36.0" (914)	10.81" (274)	1.25" (31.8)	2.25" (57.2)	.75" (19.0)	7.80 (3.54)	PROTRK1225BK



(Side view)




PROTRK1225 Series (Top view)

Accessories

ProTrak Series	Anti-Slip Pad Kits*
PROTRK115	PROTRK1ASPK
PROTRK140	PROTRK2ASPK
PROTRK1225	PROTRK3ASPK
*One kit per section	

One kit per section





Load Capacity

	Test Fixture Footprint	Tire Load lbs. +/- 20%	Axle Load lbs. +/- 20%	
Product	Inches (mm)	70°F (21°C)	70°F (21°C)	
PROTRK115	6.9" x 17.3" (175 X 439)	10,500	21,000	
PROTRK140	6.9" x 17.3" (175 X 439)	10,500	21,000	
PROTRK1225	6.9" x 17.3" (175 X 439)	13,000	26,000	

Dimensions in Inches (mm)

www.hubbell-wiring.com

FloorTrak[®] Floor Cable Cover

For Pedestrian Traffic in Office and Public Areas

- Flexible and rigid PVC material
- Protects and reduces trip hazards
- Available in four different sizes and five PVC colors to blend with the various decors
- Withstands temperatures of 0°F to +120°F (-18°C to +49°C)





FT4BK5

FloorTrak[®] 2*

Color	Length Feet (meters)	Catalog Number
Black	10.0' (3.05)	FT2BK10
Brown	10.0' (3.05)	FT2BR10
Beige	10.0' (3.05)	FT2BG10
Gray	10.0' (3.05)	FT2GY10
Yellow	10.0' (3.05)	FT2Y10

FloorTrak [®] 4

	Length	Catalog
Color	Feet (meters)	Number
Black	5.0' (1.52)	FT4BK5
Black	25.0' (7.62)	FT4BK25
Gray	25.0' (7.62)	FT4GY25
Yellow	5.0' (1.52)	FT4Y5
Yellow	25.0' (7.62)	FT4Y25

FloorTrak[®] 3*

Color	Length Feet (meters)	Catalog) Number
Black	5.0' (1.52)	FT3BK5
Black	25.0' (7.62)	FT3BK25
Brown	5.0' (1.52)	FT3BR5
Brown	25.0' (7.62)	FT3BR25
Beige	5.0' (1.52)	FT3BG5
Beige	25.0' (7.62)	FT3BG25
Gray	5.0' (1.52)	FT3GY5
Gray	25.0' (7.62)	FT3GY25
Yellow	5.0' (1.52)	FT3Y5
Yellow	25.0' (7.62)	FT3Y25



FloorTrak[®] 10 (Heavy Duty)

Color	Length Feet (meters)	Catalog Number	
Black	3.0' (.914)	FT10BK3	
Black	5.0' (1.52)	FT10BK5	
Yellow	3.0' (.914)	FT10Y3	
Yellow	5.0' (1.52)	FT10Y5	

Accessories

Description	Catalog Number
1" Wide, 75' Roll Double-Sided Adhesive Tape.	FTT1
2" Wide, 75' Roll Double-Sided Adhesive Tape.	FTT2



Note: *ADA Compliant Section 4.5.2.

Dimensions

FloorTrak®	FT2	FT3	FT4	FT10 (Heavy Duty)
	in. (mm)	in. (mm)	in. (mm)	in. (mm)
Width (A)	2.75" (69.9)	3.00" (76.2)	3.25" (82.6)	5.6" (142.24)
Height (B)	.53" (13.5)	.75" (19.1)	1.10" (27.9)	1.7" (43.18)
Center Hole (CxD)	.60" x .31"	.75" x .50"	1.21" x .75"	1.81" x 1.25"
	(15.2) x (7.9)	(19.1) x (12.7)	(30.7) x (19.1)	(45.98 x 31.75)

Specifications

Material

Operating Temperature 0°F to +120°F (-18°C to +49°C).

Rigid PVC.

Dimensions in Inches (mm)



www.hubbell-wiring.com